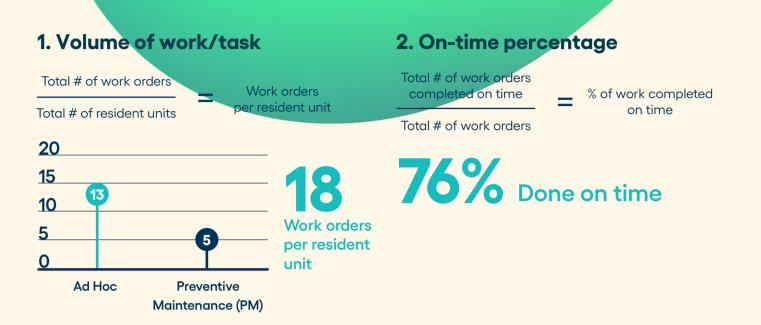
7 Maintenance Benchmarks for Senior Living

See where your maintenance and operations team stands with these important key performance indicators (KPIs)



3. Volume of work/time

Total # of hours tracked Total # of resident units



Ad Hoc



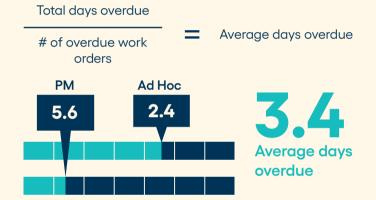
=

Hours per resident unit

Labor time per

resident unit

4. Overdue severity



5. Time spent

Total time tracked

of work orders with labor time



Average time per

work order

6. Resident billings

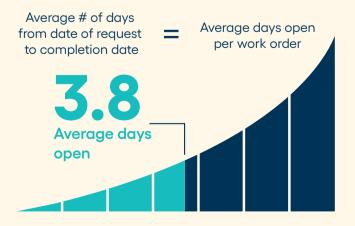
Total resident billing dollars logged

Total # of resident units

Average resident billings per resident unit

Per resident unit

7. Response time



How to stick to your KPIs

- Set standards and monitor them
- Educate staff to align expectations and promote good performance
- → Get your residents on board inform them of your standards and highlight your successes
- → Use TheWorxHub to get a dashboard view of your KPIs
- * Benchmarking data pulled from 1000+ senior living organizations with a focus on maintenance data points in the last year

